Setanta Dividend Fund - Q1 2018



Fund Description

The **Dividend All-Equity Fund** ('the Fund') is managed by Setanta Asset Management Limited ("Setanta") and is a representative account of the Dividend strategy.

The Fund is an actively managed portfolio of global high yield equities. The Portfolio Managers embrace Setanta's value investment philosophy, seeking to pick stocks at a price below the managers' assessment of intrinsic value. The Fund further distils this philosophy by targeting stocks where management have both the willingness and ability to distribute meaningful dividends to shareholders. The rationale for the Fund is underpinned by studies* that show dividends have played an important role in the cumulative total return of equities over the past century, while other academic studies support the thesis that a high dividend yield is an excellent indicator of value.

While the Fund does not target specific regional or sector weights, the managers seek to maintain a sensible level of diversification. Risk is minimised by focusing on valuation, financial and operational risk measures and therefore the degree of downside protection, rather than focusing on measures of market volatility or beta. The Fund usually holds between 30 to 50 stocks with expected holding periods of approximately 5 years.

The investment objective of the Fund is to generate a return above the general return of equities over rolling periods of three years or more – this is measured by reference to the total return of the MSCI World High Yield Index (100% Euro).

Portfolio Managers Richard Doyle CFA & David Pastor CFA





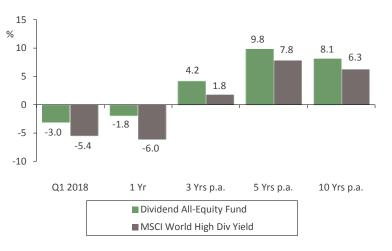
Investment Principles

- We do not believe the market is efficient.
- We aim to make investments at a price below our assessment of intrinsic value.
- We make an investment in a business rather than trade securities.
- We believe risk is the possibility of permanent impairment of value.
- We make investments for the long term.
- We invest where we see value and are not afraid to be contrarian and swim against the tide.
- We don't make forecasts, we consider scenarios.
- We demand financial strength from the companies we invest in.
- We will act with integrity and communicate with our clients in a manner representative of our investment style.
- We have the humility to know we make mistakes and embrace the need to continue learning through both experience and study.





FUND PERFORMANCE - 31.03.18



YEARLY PERFORMANCE

Year %	2012	2013	2014	2015	2016	2017
Fund	15.6	22.4	11.9	12.2	11.9	6.3
Benchmark	10.9	16.6	16.7	7.8	12.6	3.8

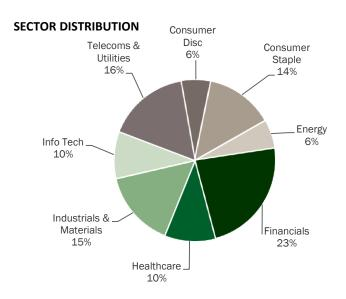
Performance Source: Setanta Asset Management Limited. Benchmark: MSCI High Yield Index (100% Euro). The Fund returns since 30.09.07 are based on the movements in the unit prices of a representative account, based on mid to mid prices, and are gross of management fees. The unit prices prior to this are derived from a net of fee price, adjusted for the management charge to be representative of the gross of fee performance. **Fund Statistics Source:** Bloomberg (metrics include Financials)

TOP 10 EQUITY HOLDINGS

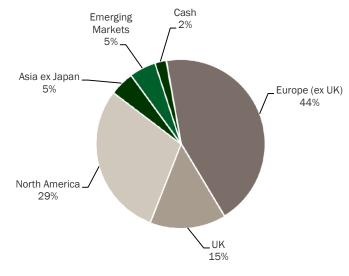
COMPANY	SECTOR	% OF FUND
SWEDISH MATCH	CONSUMER STAPLES	3.8%
CISCO SYSTEMS	INFORMATION TECHNOLOGY	3.6%
GROUPE BRUXELLES LAM	FINANCIALS	3.5%
LANCASHIRE HOLDINGS	FINANCIALS	3.5%
GLAXOSMITHKLINE	HEALTHCARE	3.3%
INTEL CORP	INFORMATION TECHNOLOGY	3.1%
SMITHS GROUP	INDUSTRIALS & MATERIALS	3.1%
FEDERATED INVESTORS	FINANCIALS	3.0%
PROCTER & GAMBLE	CONSUMER STAPLES	2.9%
ENI Spa	ENERGY	2.8%

FUND STATISTICS

PRICE/BOOK	1.8
PRICE/EARNINGS RATIO (FY 1)	14.8
DIVIDEND YIELD %	3.6
AVERAGE MARKET CAP €BN	48.0
NO. OF HOLDINGS	40
DEBT/EQUITY %	51.4
ACTIVE SHARE %	79.3



GEOGRAPHIC DISTRIBUTION



COMMENTARY



"'There's this unbelievable company, these guys just crushed it -- not sure whether it's in biotech or a technology business, but they're up 80 percent this year. It's this company called XIV,'"

According to Bloomberg, this is part of a conversation between an Uber driver and a hedge fund manager in New York in the second half of 2017. Our commentary on that same time period noted the placidity of markets, which struck us as strange given a number of seemingly destabilising events that happened then. Soon after writing these comments, we witnessed the S&P 500 index fall more than 10% in a matter of days, while the Chicago Board Options Exchange (CBOE) index of implied volatility 'VIX' escalated from 14% at the beginning of February to nearly 40% a week later.

You might be wondering what this has to do with the unbelievable biotech \ technology company called XIV! The VIX index is simply the level of volatility, or dispersion, that is implied by the price of short term options on the S&P index. It is regarded as a useful bellwether of market sentiment and is known as 'Wall Street's fear index'. XIV is the inverse of VIX, both literally and in its design. However, the "company" in question, the XIV, is actually an Exchange Traded Note (ETN), created by Credit Suisse bank and designed to offer inverse exposure to the one day performance of the VIX index. So, if the VIX index decreased from 12% to 10% in a day, the product would increase by 20% in the same day. Sounds good, not least in the environment of recent times, when volatility seemed to many to be heading inexorably downward?

Originally manufactured to suit the risk management needs of institutional clients, funds invested in XIV grew massively, attracting a significant number of retail investors (possibly including the Uber driver above). However, the product embeds a massive amount of leverage. Perhaps, this shouldn't be a surprise – after all, it's based on something volatile, volatility itself! Virtually all of the value of the note was wiped out in one single day in February 2018, as the VIX futures almost doubled in one session. The sheer size of XIV and similar products and their inner workings are believed to be factors that contributed to amplify the volatility spike. This in turn caused 'fear' in the equity markets, a likely factor in the S&P's sharp fall.

While this episode in the world of structured finance is far removed from how we invest at Setanta, it does provide some relevant lessons. Excessive leverage, whether embedded in a financial product like XIV or sitting on or off the Balance Sheet of a company, is to be avoided. People, Uber drivers and professionals alike, shouldn't put their money into products or 'instruments' that they don't understand. If something seems too good to be true (doubling in a short period of time when the world hasn't changed), then investors should proceed with caution.

Thankfully, these are risks that we at Setanta don't feel we have to take. While it always a challenge to find attractive stocks, the fact is that there are thousands of opportunities, yet we only need to find 40 or so good ones. In taking our time, doing thorough research, avoiding investments that we don't understand and \ or that involve too much speculation, all the time investing for the long-term, we mitigate, if not eliminate, the type of risks highlighted above. Generally speaking, we seek to invest in high quality companies that have limited amounts of debt and that are available at a reasonable valuation. We try to protect the Fund through a healthy dose of scepticism, sensible diversification and a margin of safety 'buffer' embedded in our valuation work.

During the most recent quarter, we took a position in Coca-Cola Amatil, a bottling company that has the exclusive rights to manufacture, distribute, market and sell The Coco-Cola Company products in Australia, New Zealand, Indonesia and other Asia-Pacific countries. Through this relationship, Amatil benefits from strong market shares and economies of scale, which result in an attractive return on capital. Recent challenges include growing pains in the promising Indonesian franchise and some regulatory headwinds in the shape of a container deposit scheme in a number of Australian States, not to mention shifting consumer tastes. Nonetheless, we believe that the business is sustainably strong over the long-term and we like its plentiful cash flow and small debt burden. The relationship with The Coca-Cola Company is a terrific asset and works both ways — Coca-Cola owns 30% of Amatil's equity. We acquired a position for the Fund at a multiple of 14x our estimate of sustainable earnings and at a dividend yield of 5.3%.

COMMENTARY



Contact Details:

Setanta Asset Management Limited, Beresford Court, Beresford Place, Dublin 1, Ireland.

Brendan Moran, Tel: + 353 1 612 4962 Email: <u>brendan.moran@setanta-asset.com</u> www.setanta-asset.com

IMPORTANT INFORMATION

For this life assurance product, investors should refer to the relevant policy conditions available through Irish Life and via www.irishlife.ie. The strategy is also available on a segregated basis or a UCITS mutual fund via Beresford Funds plc. Investors should consider the investment objectives, risks, charges and expenses carefully before investing. See 'WARNING' and IMPORTANT INFORMATION' below.

Setanta Asset Management Limited is regulated by the Central Bank of Ireland, New Wapping Street, North Wall Quay, Dublin 1. This factsheet, which is for information purposes only, does not form part of any contract. This is a marketing communication that (a) has not been prepared in accordance with legal requirements designed to promote the independence of investment research, and (b) is not subject to any prohibition on dealing ahead of the dissemination investment research. The information contained in this document is based on current legislation and is, therefore subject to change. The contents are intended as a guideline only and should not be construed as an interpretation of the law. You should always seek the advice of an appropriately gualified professional. Performance disclosures are stated above.

The MSCI information may only be used for your internal use, may not be reproduced or re-disseminated in any form and may not be used as a basis for or a component of any financial instruments or products or indices. None of the MSCI information is intended to constitute investment advice or a recommendation to make (or refrain from making) any kind of investment decision and may not be relied on as such. Historical data and analysis should not be taken as an indication or guarantee of any future performance analysis, forecast or prediction. The MSCI information is provided on an "as is" basis and the user of this information assumes the entire risk of any use made of this information. MSCI, each of its affiliates and each other person involved in or related to compiling, computing or creating any MSCI information (collectively, the "MSCI Parties") expressly disclaims all warranties (including, without limitation, any warranties of originality, accuracy, completeness, timeliness, non-infringement, merchantability and fitness for a particular purpose) with respect to this information. Without limiting any of the foregoing, in no event shall any MSCI Party have any liability for any direct, indirect, special, incidental, punitive, consequential (including, without limitation, lost profits) or any other damages

<u>WARNING:</u> Past performance is not a reliable indicator of future results. The price of units and the income from them may go down as well as up and investors may not get back the amount invested. The return may increase or decrease as a result of currency fluctuations. Forecasts are not a reliable indicator of future performance